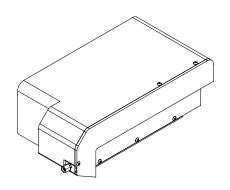


DELTA TUNERS FOR FUNDAMENTAL ON-WAFER LOAD PULL

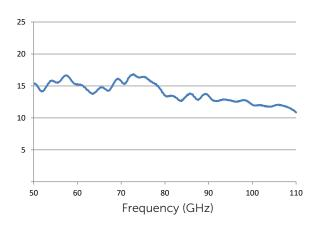
Focus Microwaves' new delta series of electro-mechanical tuners is designed specifically for high frequency on wafer measurements. The tuner's low profile allows it to be placed within the wafer perimeter and allows for a direct connection between the probe tip and the tuner, eliminating all possible insertion loss between the DUT and the tuner. This revolutionary new tuner design enables the engineer to achieve optimum tuning range, with a tuner whose footprint and weight has been dramatically reduced.

C110500 Fundamental Tuner (50-110 GHz)

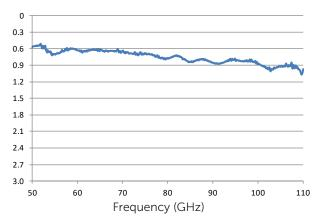


Мо	del	Freq. Range (GHz)	Connector Type	VSWR (min/typical)	Maximum Power* (W, CW)	Repeatability (min, dB/ typical, dB)	Weight (lbs)	Length (in)
C110	500	50-110	1mm	≥10:1/12:1	2	-35/-40	1.85	7.764

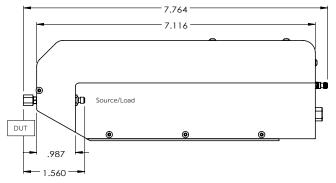
VSWR



Insertion Loss (dB) (Probe withdrawn)



Dimensions



For best on-wafer operation DELTA tuners are equipped by default with male connectors DUT-side and female connectors Source/Load side: Different Configurations are possible on specific customer requests

*at VSWR 10:1

